

Size 22 Contacts **Machined Compliant Press-Fit**

Three Performance Levels For Best Cost / Performance Ratio

U.L. Recognized File #E49351

Telecommunication U.L. File #140980



PCDD series connectors are quality connectors with compliant terminations. The low press-in force required to install the contacts into the board eliminates printed board pressure-warp and twisting stresses which can result in expensive repair or replacement of printed boards and back panels.

Six standard connector variants are offered in arrangements of 15, 26, 44, 62, 72, and 104 contacts. PCDD connectors are mateable and compatible with all D-subminiature connectors conforming to dimensional requirements of MIL-DTL-24308.



PCDD COMPLIANT PRESS-D CONNECTOR TECHNICAL CHARACTERISTICS

MATERIALS AND FINISHES:

Insulator: Glass filled polyester per MIL-M-24519,

U.L. 94V-0, blue color.

Contacts: Precision machined copper alloy.

Contact Plating: Professional performance - Gold flash

over nickel plate. Other finishes available

upon request.

Steel or brass with tin plate; zinc plate Shells:

with chromate seal, stainless steel passivated. Other materials and finishes

available upon request.

Copper alloy or steel with zinc plate and **Mounting Spacers** and Brackets:

chromate seal or tin plate; stainless

steel, passivated.

Brass or steel with zinc plate and chromate Jackscrew System:

seal or clear zinc plate or tin plate; stainless

Vibration Lock Systems: Lock tabs, nickel plated steel. Non-magnetic versions are available, contact Technical Sales.

MECHANICAL CHARACTERISTICS:

Contacts Solid Metal Construction:

Size 22 contact, male - 0.030 inch [0.76 mm] mating diameter. Female

contact - rugged open entry design or PosiBand closed entry design, see page

1 for details.

Contact Retention

In Insulator: 5 lbs. [21 N] minimum.

Connector Polarization: Trapezoidal shaped shells and polarized

jackscrews.

Locking System: Jackscrews and vibration locking

systems.

Mechanical Operations: 500 operations per IEC 60512-5 for

open entry contacts. 1,000 operations per IEC 60512-5 for PosiBand closed

entry contacts.

ELECTRICAL CHARACTERISTICS OF CONNECTOR:

Contact Current Rating: 5 amperes, nominal for open entry.

> 10 amperes for closed entry. Tested per U.L. 1977, six contacts energized. See temperature rise curve on page 2 for

details.

Initial Contact Resistance: 0.010 ohms maximum per IEC 60512-2,

Test 2a for open entry.

0.005 ohms maximum for closed entry.

Proof Voltage: 1000 V r.m.s. Insulator Resistance: 5 G ohms.

Clearance and Creepage

Distance [minimum]: 0.042 inch [1.02 mm].

Working Voltage: 300 V.

ELECTRICAL CHARACTERISTICS OF COMPLIANT CONNECTION TO PLATED-THROUGH-HOLE OF PRINTED BOARD:

Initial Contact Resistance

of Connection:

Less than 0.001 ohms per IEC 60512-2,

Test 2a.

Change in Contact **Resistance of Connection** after Mechanical, Electrical

or Climatic Conditioning: Less than 0.001 ohms increase per IEC

60512-2, Test 2a.

Gas-tight

Connections Test: Less than 0.001 ohms increase in con-

tact resistance after 1 hour per EIA 364,

TP36, Method One.

CLIMATIC CHARACTERISTICS:

Temperature Range: -55°C to +125°C

D-Sub

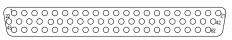
PCDD CONTACT VARIANTS

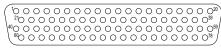
FACE VIEW OF MALE AND REAR VIEW OF FEMALE

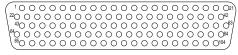


PCDD 26

PCDD 44

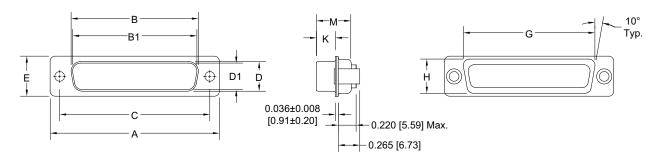






PCDD 62 PCDD 78 PCDD 104

STANDARD SHELL ASSEMBLY




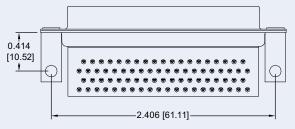
CONNECTOR VARIANT SIZES	A ±0.015 [0.38]	B ±0.005 [0.13]	B1 ±0.005 [0.13]	C ±0.005 [0.13]	D ±0.005 [0.13]	D1 ±0.005 [0.13]	E ±0.015 [0.38]	G <u>±0.010</u> [0.25]	H ±0.010 [0.25]	K ±0.005 [0.13]	M ±0.010 [0.25]
PCDD 15 M	1.213 [30.81]		<u>0.666</u> [16.92]	<u>0.984</u> [24.99]		<u>0.329</u> [8.36]	<u>0.494</u> [12.55]	<u>0.759</u> [19.28]	<u>0.422</u> [10.72]	<u>0.233</u> [5.92]	<u>0.422</u> [10.72]
PCDD 15 F PCDD 15 S	1.213 [30.81]	<u>0.643</u> [16.33]		<u>0.984</u> [24.99]	<u>0.311</u> [7.90]		<u>0.494</u> [12.55]	<u>0.759</u> [19.28]	<u>0.422</u> [10.72]	<u>0.243</u> [6.17]	<u>0.429</u> [10.90]
PCDD 26 M	1.541 [39.14]		<u>0.994</u> [25.25]	<u>1.312</u> [33.32]		<u>0.329</u> [8.36]	<u>0.494</u> [12.55]	<u>1.083</u> [27.51]	<u>0.422</u> [10.72]	<u>0.233</u> [5.92]	<u>0.422</u> [10.72]
PCDD 26 F PCDD 26 S	1.541 [39.14]	<u>0.971</u> [24.66]		<u>1.312</u> [33.32]	<u>0.311</u> [7.90]		<u>0.494</u> [12.55]	<u>1.083</u> [27.51]	<u>0.422</u> [10.72]	<u>0.243</u> [6.17]	<u>0.429</u> [10.90]
PCDD 44 M	<u>2.088</u> [53.04]		1.534 [38.96]	<u>1.852</u> [47.04]		<u>0.329</u> [8.36]	<u>0.494</u> [12.55]	<u>1.625</u> [41.28]	<u>0.422</u> [10.72]	<u>0.230</u> [5.84]	<u>0.426</u> [10.82]
PCDD 44 F PCDD 44 S	2.088 [53.04]	1.511 [38.38]		1.852 [47.04]	<u>0.311</u> [7.90]		<u>0.494</u> [12.55]	<u>1.625</u> [41.28]	<u>0.422</u> [10.72]	<u>0.243</u> [6.17]	<u>0.429</u> [10.90]
PCDD 62 M	2.729 [69.32]		<u>2.182</u> [55.42]	<u>2.500</u> [63.50]		<u>0.329</u> [8.36]	<u>0.494</u> [12.55]	<u>2.272</u> [57.71]	<u>0.422</u> [10.72]	<u>0.230</u> [5.84]	<u>0.426</u> [10.82]
PCDD 62 F PCDD 62 S	2.729 [69.32]	2.159 [54.84]		<u>2.500</u> [63.50]	<u>0.311</u> [7.90]		<u>0.494</u> [12.55]	<u>2.272</u> [57.71]	<u>0.422</u> [10.72]	<u>0.243</u> [6.17]	<u>0.429</u> [10.90]
PCDD 78 M	2.635 [66.93]		2.079 [52.81]	<u>2.406</u> [61.11]		<u>0.441</u> [11.20]	<u>0.605</u> [15.37]	<u>2.178</u> [55.32]	<u>0.534</u> [13.56]	<u>0.230</u> [5.84]	<u>0.426</u> [10.82]
PCDD 78 F PCDD 78 S	2.635 [66.93]	2.064 [52.43]		<u>2.406</u> [61.11]	<u>0.423</u> [10.74]		<u>0.605</u> [15.37]	<u>2.178</u> [55.32]	<u>0.534</u> [13.56]	<u>0.243</u> [6.17]	<u>0.429</u> [10.90]
PCDD 104 M	2.729 [69.32]		<u>2.212</u> [56.18]	<u>2.500</u> [63.50]		<u>0.503</u> [12.78]	<u>0.668</u> [16.97]	<u>2.302</u> [58.47]	<u>0.596</u> [15.14]	<u>0.230</u> [5.84]	<u>0.426</u> [10.82]
PCDD 104 F PCDD 104 S	2.729 [69.32]	2.189 [55.60]		2.500 [63.50]	<u>0.485</u> [12.32]		<u>0.668</u> [16.97]	<u>2.302</u> [58.47]	<u>0.596</u> [15.14]	0.243 [6.17]	<u>0.429</u> [10.90]



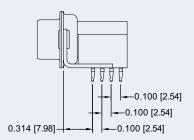


RIGHT ANGLE (90°) COMPLIANT PRESS-FIT CONNECTOR CODE 62





Typical Part Number: PCDD78S62R7000



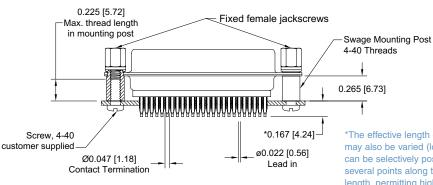
For right angle (90°) compliant press-fit contacts, specify code 62 in step 4 of ordering information.

Note: Currently available in 78 female variants only, contact Technical Sales for availability of other variants.

SUGGESTED PRINTED BOARD HOLE SIZES:

For right angle (90°) printed board contact hole pattern, see page 69.

STRAIGHT COMPLIANT PRESS-FIT CONNECTOR CODE 98



Typical Part Number: PCDD44F98S0T20

For straight compliant press-fit contacts, specify code 98 in step 4 of ordering information.

*The effective length of the compliant section may also be varied (longer or shorter) and can be selectively positioned and centered at several points along the contact termination length, permitting high or low profile mounting of the connector on printed boards.



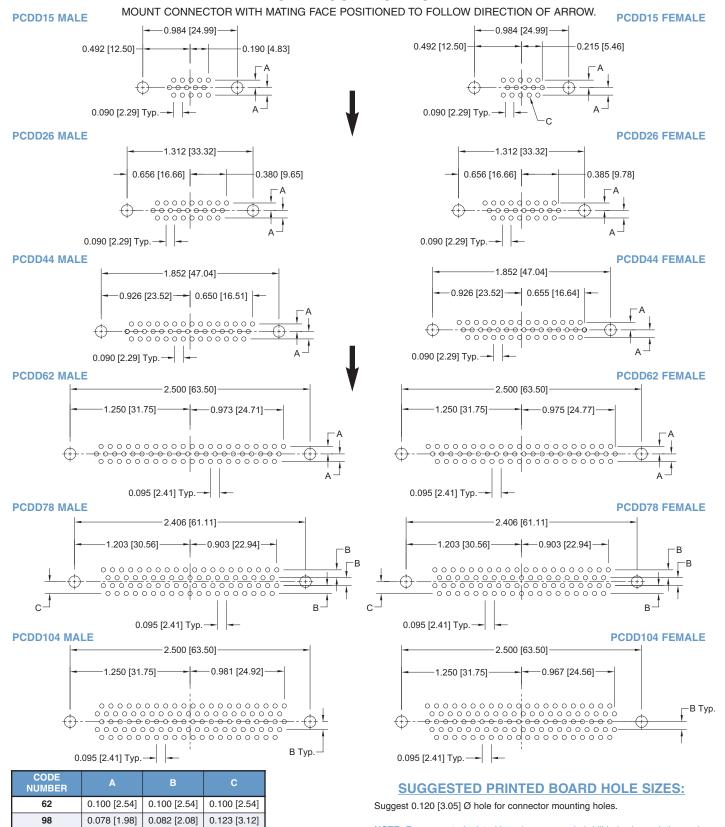
Detail of Omega contacts

SUGGESTED PRINTED BOARD HOLE SIZES:

For right angle (90°) printed board contact hole pattern, see page 69.



RIGHT ANGLE (90°) AND STRAIGHT COMPLIANT PRESS-FIT PRINTED BOARD CONTACT HOLE PATTERN



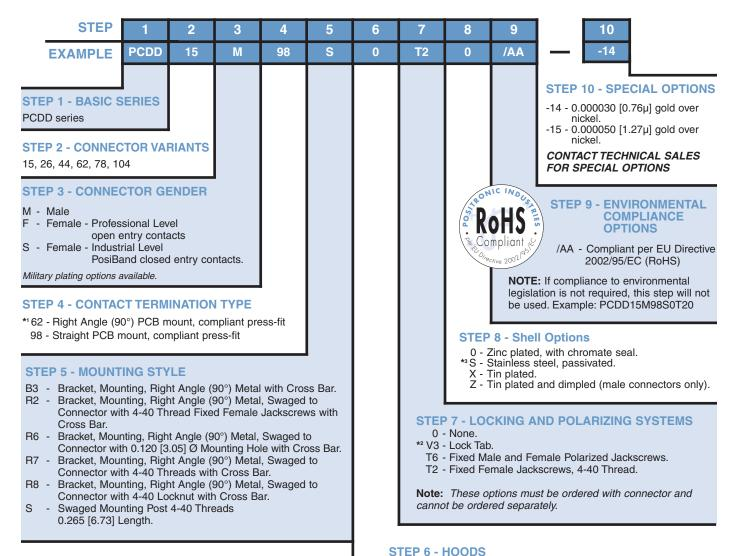
PCDD SERIES

PROFESSIONAL / INDUSTRIAL / MILITARY QUALITY COMPLIANT PRESS-FIT HIGH DENSITY D-SUBMINIATURE

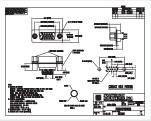


ORDERING INFORMATION - CODE NUMBERING SYSTEM

Specify Complete Connector By Selecting An Option From Step 1 Through 8



NOTE: Once you have made a connector selection, contact Technical Sales if you would like to receive a drawing in DXF, PDF format or a 3-dimensional IGES, STEP, or SOLIDWORKS file.





SK Drawing

3-dimensional model

- *1 Available in 78 female variant only, contact Technical Sales for availability
- *2 V3 locking systems are not available for connector variants 62 and 78. Jackscrews are highly recommended to minimize damage to contacts on variants with high mating forces.
- *3 For stainless steel dimpled male versions contact Technical Sales.

For press-fit connector installation tools, see Application Tools section, page 83.

- None.

of other variants.