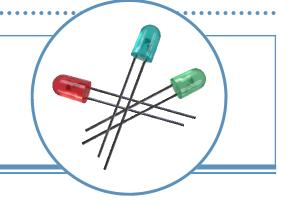
# Round Green Through-hole LED Lamp (5 mm)



#### OVLFG3C7

- · High brightness with well-defined spatial radiation patterns
- UV-resistant epoxy lens
- Green (525 nm)

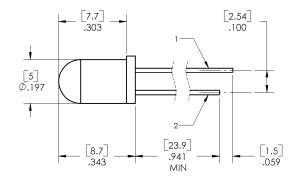


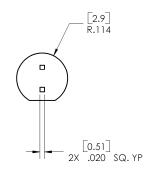
The **OVLFG3C7** is a high-intensity InGaN LED mounted in a clear plastic T-1<sup>3</sup>/<sub>4</sub> package. Its UV-resistant epoxy lens makes this device an optimal solution for outdoor applications. This LED provides a well-defined and even emission pattern.

#### **Applications**

- Traffic and pedestrian signals
- Signage and architectural lighting
- Backlighting
- Automotive

Part Number	Material	Emitted Color	Intensity Typ. (mcd)	Lens Color	
OVLFG3C7	InGaN	Green	5200	Water Clear	





1 ANODE 2 CATHODE

DIMENSIONS ARE IN INCHES AND [MILLIMETERS].



DO NOT LOOK DIRECTLY AT LED WITH UNSHIELDED EYES OR DAMAGE TO RETINA MAY OCCUR.

## Round Green Through-hole LED (5 mm) OVLFG3C7



### Absolute Maximum Ratings

 $T_A = 25^{\circ}C$  unless otherwise noted

Storage Temperature Range	-40 ~ +100° C
Operating Temperature Range	-40 ~ +85° C
Reverse Voltage	5 V
Continuous Forward Current <sup>2</sup>	20 mA
Peak Forward Current (10% Duty Cycle, 1KHz)	50 mA
Power Dissipation	100 mW
Lead Soldering Temperature (3mm from the base of the epoxy bulb) <sup>1</sup>	260°C
Current Linearity vs. Ambient Temperature	-0.2 mA/° C
LED Junction Temperature	125°C

#### Notes:

- 1. Solder time less than 5 seconds at temperature extreme.
- 2. Design of heat dissipation should be considered.

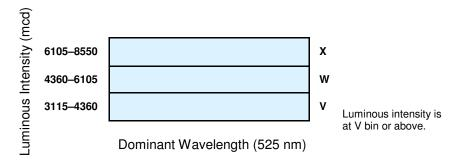
#### **Electrical Characteristics**

 $T_A = 25^{\circ}C$  unless otherwise noted

SYMBOL	PARAMETER	MIN	TYP	MAX	UNITS	CONDITIONS
$I_{v}$	Luminous Intensity	3115	5200		mcd	I <sub>F</sub> = 20 mA
$V_{F}$	Forward Voltage	2.6	3.4	4.0	V	I <sub>F</sub> = 20 mA
I <sub>R</sub>	Reverse Current			50	μΑ	$V_R = 5 V$
$\lambda_{P}$	Peak Wavelength		521		nm	I <sub>F</sub> = 20 mA
$\lambda_{D}$	Dominant Wavelength		525		nm	I <sub>F</sub> = 20 mA
Δλ	Spectra Half Width		25			
2⊝½	50% Power Angle		30		deg	I <sub>F</sub> = 20 mA

### Standard Bins (I<sub>F</sub> = 20mA)

Lamps are sorted to luminous intensity ( $I_V$ ) and dominant wavelength ( $\lambda_D$ ) bins shown. Orders for OVLFG3C7 may be filled with any or all bins contained as below.



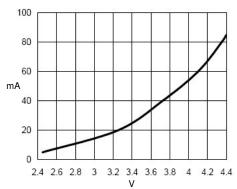
#### Notes:

- 1. All ranks will be included per delivery, rank ratio will be based on the chip distribution.
- 2. To designate luminous intensity ranks, please contact OPTEK.
- 3. Pb content <1000 PPM.

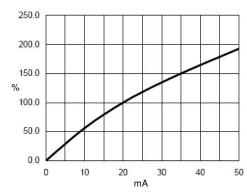
## Round Green Through-hole LED (5 mm) OVLFG3C7



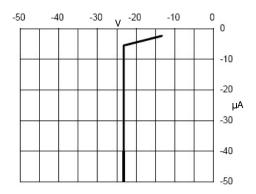
## Typical Electro-Optical Characteristics Curves



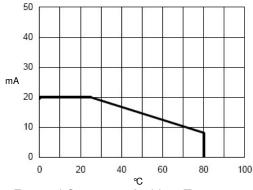
Forward Current vs Forward Voltage



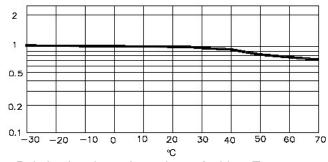
Relative Luminous Intensity vs Forward Current



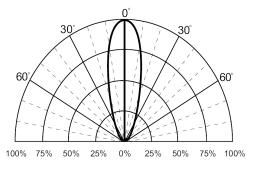
Reverse Current vs Reverse Voltage



Forward Current vs Ambient Temperature



Relative Luminous Intensity vs Ambient Temperature



Beam Pattern

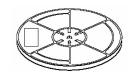
## Round Green Through-hole LED (5 mm) OVLFG3C7



## Packing Information: Available in bulk or reel

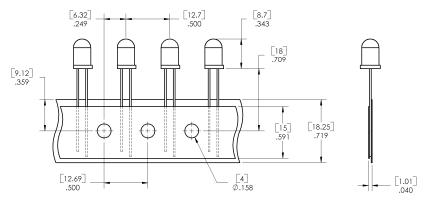


Bulk: 500 pcs/bag



13-inch reel: 1000 pcs/reel

## Carrier Tape Dimensions: Loaded quantity 1000 pieces per reel



DIMENSIONS ARE IN INCHES AND [MILLIMETERS].

## Moisture Resistant Packaging

