FEATURES

- 0...50 mbar to 0...1 bar gage or differential
- · High impedance bridge
- True surface mount miniature package
- Usable for wet/wet applications⁸

SERVICE

All media compatible with

- port 1: polyphtalamide - silver-filled silicone - silicon nitride
- port 2: polyphtalamide - fluor-silicone
 - silicon



ELECTRICAL CONNECTION

12 V

SPECIFICATIONS

Maximum ratings

Supply voltage

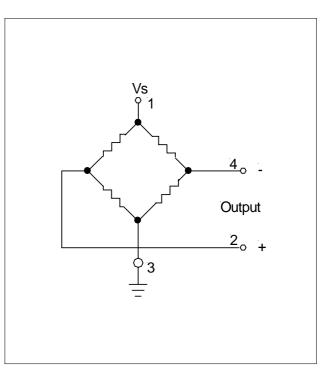
Temperature limits	
Storage	-55 to +100°C
Operating	-40 to +85°C

Lead temperature (10 sec. soldering) 260°C

Humidity limits0...100 %RHVibration (0 to 2000 Hz)
(qualification tested)20 g sine

Mechanical shock (qualification tested) 50 g

1.4 bar
1.4 bar
1.4 bar
3.0 bar



June 2005 / 604



Unamplified, uncompensated pressure sensors

PRESSURE SENSOR CHARACTERISTICS

 $V_s = 10.0 \pm 0.01 \text{ V}, t_{amb} = 20^{\circ}\text{C}$ (unless otherwise noted)

Part number	Operating process	Full-scale span ²			Sensitivity typ.	
Fart number	Operating pressure	Min.	Тур.	Max.	Sensitivity typ.	
24PC0050DSMT	0 - 50 mbar	21 mV	33 mV	44 mV	650 µV/mbar	
24PC0100DSMT	0 - 100 mbar	43 mV	65 mV	87 mV	650 µV/mbar	
24PC0250DSMT	0 - 250 mbar	61 mV	83 mV	105 mV	333 µV/mbar	
24PC01K0DSMT	0 - 1000 mbar	159 mV	218 mV	276 mV	220 µV/mbar	

COMMON PERFORMANCE CHARACTERISTICS

 $V_s = 10.0 \pm 0.01 \text{ V}, t_{amb} = 25^{\circ}\text{C}$ (unless otherwise noted)

Characteristics		Min.	Тур.	Max.	Unit	
Zero pressure offset		-30		+30		
Temperature effects (0 - 50°C) ⁴	Offset		±2.0		mV	
	Span		-2000			
Temperature effects on bridge impedance ⁴			+2200		ppm/°C	
Linearity (P2 > P1, BSL) ³			±0.25		% span	
Repeatability and hysteresis⁵			±0.15			
Long term stability ⁷			±0.5			
Input impedance		4.0	5.0	6.0	ko	
Output impedance		4.0	5.0	6.0	kΩ	
Response time ⁶				1.0	ms	

Specification notes:

- 1. The maximum specified pressure which may be applied to the sensor without causing a permanent change in the output characteristics.
- 2. Span is the algebraic difference between the output voltage at full-scale pressure and the output at zero pressure. Span is ratiometric to the supply voltage.
- 3. Linearity (BSL), the deviation of measured output at constant temperature (25°C) from "Best Straight Line" determined by three points, offset pressure, full-scale pressure and half full-scale pressure.

$$\left[V_{\frac{1}{2} \text{ full scale}} - \left\{\frac{V_{\text{full scale}} - V_{\text{offset}}}{(\text{full scale pressure})} \times (\frac{1}{2} \text{ full scale pressure}) + V_{\text{offset}} \right\}\right] : 2 (V_{\text{full scale}}) \times 100 \%$$

where: V = measured value for each device

- 4. Error band of the offset voltage, span or bridge impedance in the specified temperature range, relative to the 25°C reading.
- 5. Repeatability, the deviation in output readings for successive application of any given input pressure (all other conditions remaining constant. Hysteresis, the error defined by the deviation in output signal obtained when a specific pressure point is approached first with increasing pressure, then with decreasing pressure or vice versa (all other conditions remaining constant).
- 6. Response time for 0 to full-scale pressure step change, readings taken at 10 % and 90 % of full-scale pressure.
- 7. Long term stability of offset and span over a period over one year.
- 8. The sensors might be used on both ports, for media compatible with the components, specified under "Service" (page 1).

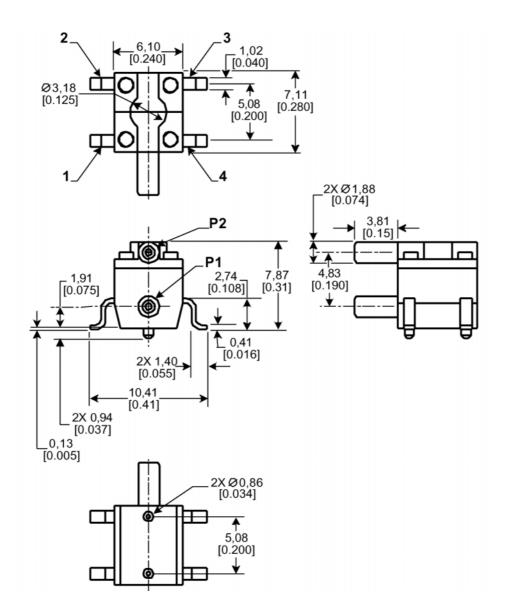
June 2005 / 604

SENSOR IECHNICS

www.sensortechnics.com

24PC SMT Series (mbar) Unamplified, uncompensated pressure sensors

OUTLINE DRAWING



mass: 0.5 g

dimensions in mm (inches)

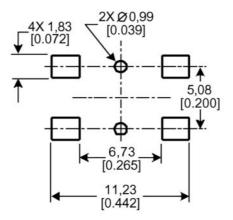
June 2005 / 604

SENSOR IECHNICS

24PC SMT Series (mbar)

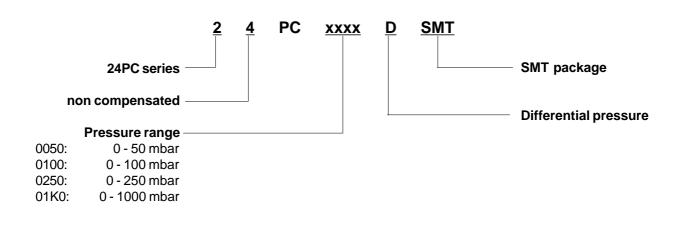
Unamplified, uncompensated pressure sensors

SUGGESTED LAND PATTERN



dimensions in mm (inches)

ORDERING INFORMATION



Sensortechnics reserves the right to make changes to any products herein. Sensortechnics does not assume any liability arising out of the application or use of any product or circuit described herein, neither does it convey any license under its patent rights nor the rights of others.

June 2005 / 604

SENSOR IECHNICS

www.sensortechnics.com