UTC 1617

CMOSIC

6 TONES SIREN/ALARM SOUND GENERATOR

DESCRIPTION

The UTC 1617 is a CMOS design for 6 different alarm sounds application. The sound of UTC 1617 will be generated in cycling sequence.

By the way, UTC 1617 is also partitioned to 6 types for single tone siren/alarm sound generator. The types of UTC 1617 Series are listed as following.

1617: 6 tones on chip.

1617A: Single tone which be outputted from 1617's 1st sound. 1617B: Single tone which be outputted from 1617's 2nd sound. 1617C: Single tone which be outputted from 1617's 3rd sound. 1617D: Single tone which be outputted from 1617's 4th sound. 1617E: Single tone which be outputted from 1617's 5th sound. 1617F: Single tone which be outputted from 1617's 6th sound.

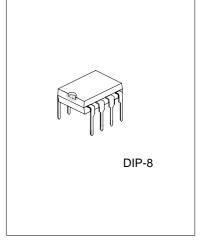
FEATURES

- * Low operating voltage: 2V ~ 5V.
- * On-chip RC oscillator.

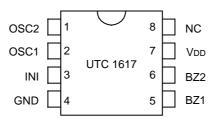
* Low stand by current.

* CMOS process.

PIN CONFIGURATION



*Pb-free plating product number: 1617L



PIN DESCRIPTIONS

Pin No	Symbol	I/O	Function		
1	OSC2	-	Oscillator pin with external resistor.		
2	OSC1	0			
3	INI	-	An internal pull-up resistor. Might disable BZ1, BZ2, when connected to GND.		
4	GND	-	Power supply pin (-).		
5	BZ1	0	Audio output pins.		
6	BZ2	0			
7	Vdd	-	Power supply pin (+).		
8	NC	-	No connecting.		

UTC UNISONIC TECHNOLOGIES CO., LTD. 1

QW-R502-016,C

UTC 1617

CMOS IC

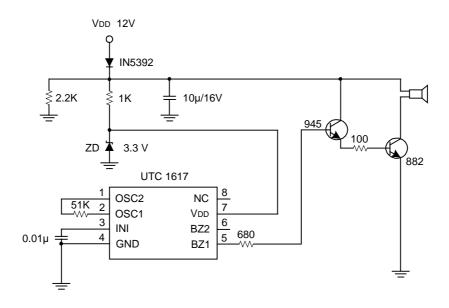
ABSOLUTE MAXIMUM RATINGS

PARAMETER	SYMBOL	RATINGS	UNIT					
Supply Voltage	Vdd	-0.3 ~ 6	V					
Input Voltage	Vi	-0.3 ~ Vdd+0.3	V					
Output Voltage	Vo	-0.3 ~ Vdd+0.3	V					
Operating Temperature	Topr	0 ~ 65	°C					
Storage Temperature	Tstg	-40 ~ 125	°C					

ELECTRICAL CHARACTERISTICS (Unless otherwise specified: VDD=3V, Ta=25°C)

PARAMETER	SYMBOL	MIN.	TYP.	MAX.	UNIT
Operating Voltage	Vdd	2	3	5	V
Operating Current	lop		300	500	uA
BZ1, BZ2 Driving Current	loh	1			mA
	lol	1			mA
Operating Frequency	Fop	70	80	128	K Hz

APPLICATION CIRCUIT ()



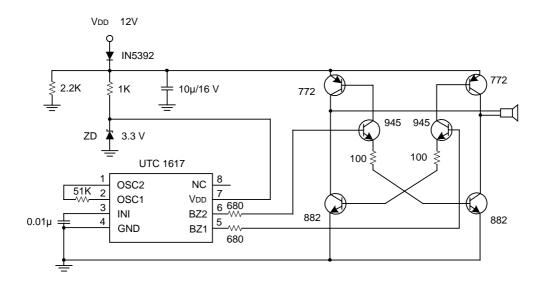
UTC UNISONIC TECHNOLOGIES CO., LTD. 2

QW-R502-016,C

CMOSIC

UTC 1617





UTC assumes no responsibility for equipment failures that result from using products at values that exceed, even momentarily, rated values (such as maximum ratings, operating condition ranges, or other parameters) listed in products specifications of any and all UTC products described or contained herein. UTC products are not designed for use in life support appliances, devices or systems where malfunction of these products can be reasonably expected to result in personal injury. Reproduction in whole or in part is prohibited without the prior written consent of the copyright owner. The information presented in this document does not form part of any quotation or contract, is believed to be accurate and reliable and may be changed without notice.

UTC UNISONIC TECHNOLOGIES CO., LTD. 3

QW-R502-016,C